ROBUS°

SURFACE FITTING

COMPACT LED SQUARE

10W, IP65



PRODUCT INFORMATION DOCUMENT

FEATURES

- Opal polycarbonate diffuser provides low glare and creates an even light distribution without hotspots
- Cool light colour provides clear visibility with high CRI for security lighting
- Strong and durable protection agains vandalism with long service life
- Can be switched by microwave, PIR Microwave or Photocell
- Suitable for 24/7 use

CONSTRUCTION

- High impact (IK08) IP65 rated polycarbonate construction
- Opal diffuser



















Product Code:	RC100LEDSQ-01	RC100LEDSQ-01E
Comparable to:	28W 2D	28W 2D
Total Power (W):	10	11.9
Power Factor:	0.95	0.8
Total Light Output (lm):	970	1000
Total Emergency Light Output (lm):	NA	150
Efficacy (lm/cctW):	97	84
Lux at 1m (lux):	260	270
Emergency Lux at 1m (lux):	NA	40
CCT (K):	4000	4000
CRI:	80	80_
IP:	65	65
Operation Temperature (°C):	-20 ≤ Ta ≤ +35	-10 ≤ Ta ≤ +35
Inrush Current:	8A∕0.4us	8A/0.4us
RG Value:	0	0
SDCM:	6	6
P _{ST} LM:	NA	NA
SVM:	NA	NA
Energy Class:	D	D
Rated Life to L70B50 (Hrs):	30000	30000
Dimensions LxWxH (mm):	253x25x85	253x25x85
Weight (kg):	0.7	0.8

Separate Control Gear Information		
Type of Light Source:	LED	LED
Full Load Efficiency (%):	75	75
P _{NET} (W):	NA	NA
Dimensions (mm):	124x79x25	124x79x25

Product is certified to all the relevant standards.

Please contact our technical department for market specific compliances.



SURFACE FITTING

COMPACT LED SQUARE

10W, IP65

Cone Illuminance Diagram

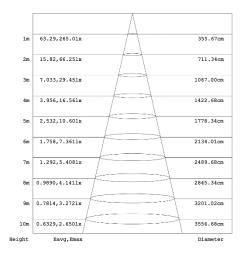
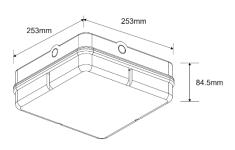


Diagram for RC100LEDSQ-01 in 4000K. Other diagrams available on request

Dimension Diagram



Sensor Data

Time Off Delay:	NA
Illuminance Switching Range:	NA
Sensitivity Range (%):	NA
Mounting Height (max):	NA
Detection Zone Diameter (max):	NA

Polar Intensity Diagram

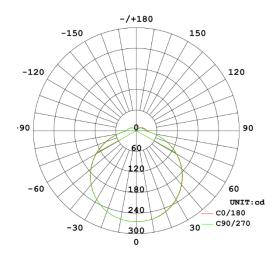


Diagram for RC100LEDSQ-01 in 4000K. Other diagrams available on request

Accessories

NΑ